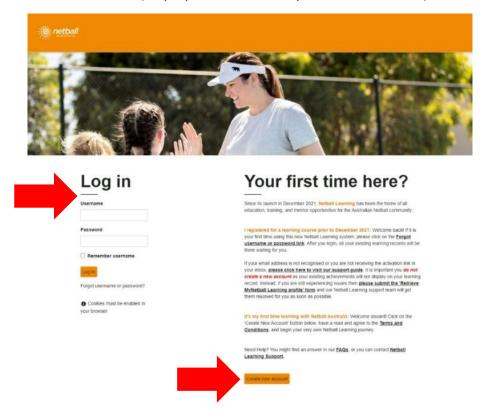
ENROLLING IN YOUR C BADGE UMPIRE ACCREDITATION ON NETBALL LEARNING

STEP ONE – ENROLLING IN THE ACCREDITATION

- Go to Netball Learning https://learning.netball.com.au
- Log in using your unique email address as your username.
- Or Create new account (only if you haven't already created an account.)



Click Find Learning, on the top orange tool bar.



• Enter C Badge Umpire Accreditation in the search bar.

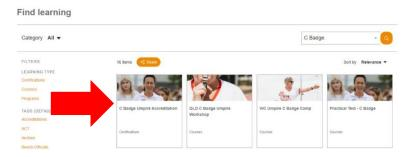


• Click on the C Badge Umpire Accreditation tile

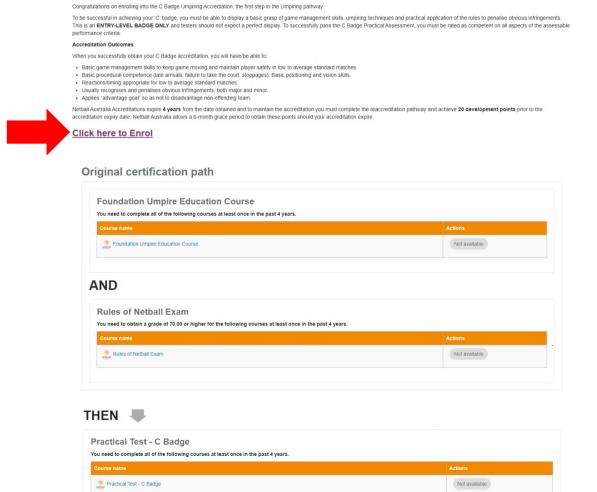
Dashboard / Find Programs / Netball Australia / C Badge Umpire Accreditation

C Badge Umpire Accreditation

About the C Badge Umpiring Accreditation



- You will see a description of the C Badge Umpire Accreditation.
- Scroll down to see the *Original certification path* showing the prerequisites required for the accreditation.
- Scroll back to the middle of the page and click **Click here to enrol**.



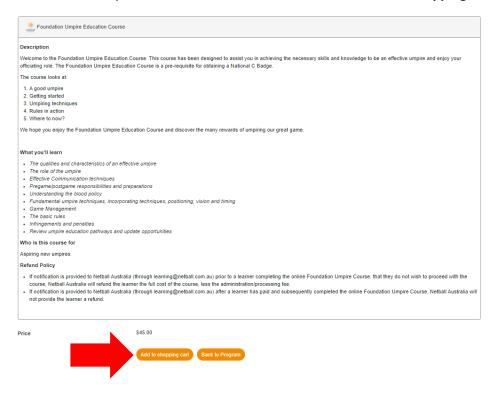
IF YOUR PREREQUITES ARE **COMPLETED**, SHOW THIS INFORMATION TO YOUR TESTERS PRIOR TO YOUR PRACTICAL TEST, THEN MOVE STRAIGHT TO STEP <u>THREE</u>

STEP TWO - PURCHASING AND COMPLETING THE PREREQUISITES

• To purchase and complete the prerequisites required for the accreditation. Click Buy now.



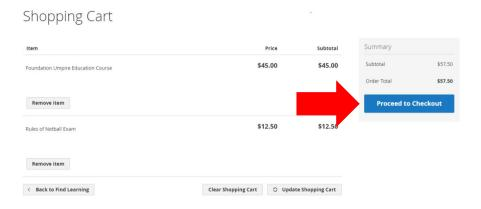
You will see a description of the course. Scroll down and click Add to shopping cart.



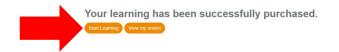
- You can then either click **Go to Shopping Cart** to purchase your course.
- Or click **Back to Program** to click **Buy now** on the second prerequisite.



 Your Shopping Cart will outline your items for purchase and the price. Click Proceed to Checkout and enter your payment details to finalise the purchase.



You will then be able to click Start Learning to complete the courses.



WHEN YOUR PREREQUITES ARE **COMPLETED**, SHOW THIS INFORMATION TO YOUR TESTERS PRIOR TO YOUR PRACTICAL TEST AND THEN MOVE TO STEP THREE

Foundation Umpire Education Course You need to complete all of the following courses at least once in the past 4 years. Course name Actions Status Foundation Umpire Education Course You have completed this course at Friday, 18 March 2022, 9:41 PM AND Rules of Netball Exam You need to obtain a grade of 70.00 or higher for the following courses at least once in the past 4 years. Course name Actions Status Completed Launch course Launch course Launch course Launch course Completed Completed Launch course Launch course Launch course Launch course Completed

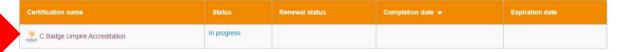
STEP THREE – RECORDING YOUR ASSESSMENT AFTER YOUR PRACTICAL TEST

YOU MUST COMPLETE THIS STEP TO BE AWARDED YOUR BADGE!!

- Log into your Netball Learning account.
- Scroll down on the home screen to the *My Accreditations* section. Click on 'C Badge Umpire Accreditation'.

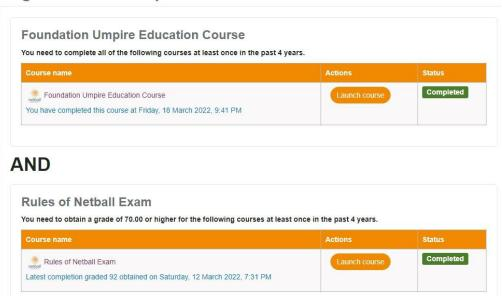
My Accreditations

If you have current Accreditations, you'll see a summary below. You can view all of your learning progress in your Record of Learning



• You will see your *Original certification path* showing your prerequisites as completed.

Original certification path



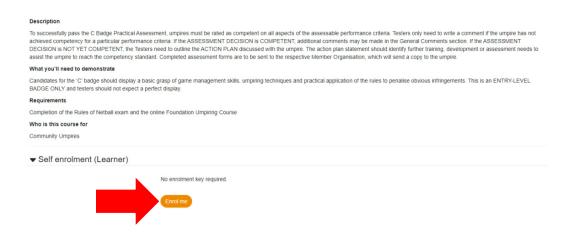
• Scroll down to *Practical Test – C Badge* and click **Launch course**.





• You will see a description of the practical test. Click **Enrol me**.

Practical Test - C Badge

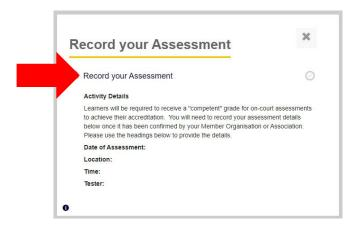


• Click Record your Assessment.

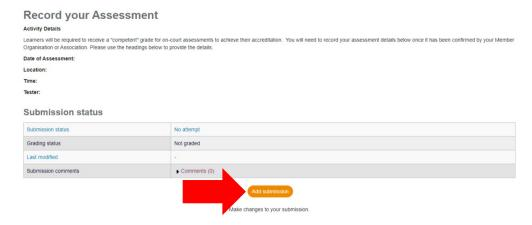
Practical Test - C Badge



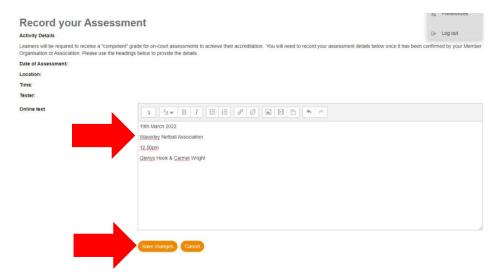
• Click Record your Assessment again.



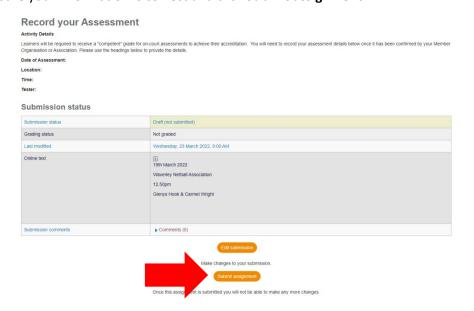
• You will then be able to record your assessment by clicking **Add submission**.



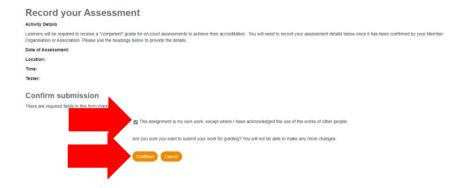
Add in the details of your test. This information will be on your copy of the testing sheet.
 Click Save changes.



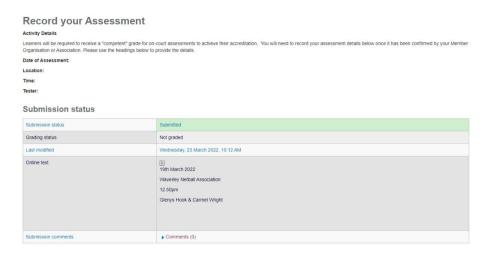
• Ensure your information is correct and click Submit assignment



• Ensure the *This is my own work* box is ticked and click **Continue.**



• Congratulations your assignment is now submitted!



NETBALL VICTORIA WILL NOW BE ABLE TO GRADE YOUR SUBMISSION, ADD THE ACCREDITATION TO YOUR NETBALL LEARNING PROFILE AND SEND YOU A LETTER OF CONGRATULATIONS AND YOUR BADGE